BEZOAR STONES

Knowledge Paper IV

Copyright © 2001 Bezoarstones Homepage : http://www.bezoarstones.com/ License | About Us

Table of Contents

Preface

General Instructions

Acquire Gold and Money Magickally

How to Conjure a Jinn by the name of Raihan

How to Conjure a Jinn by the name of Maimun

How to Cause a Jinn to Molest One's Enemy

How to Cause a Child to See a Vision of a Thief (Muslim Version)

How to Cause a Child to See a Vision of a Thief (Javanese Version)

Ajian Lembu Sekilan--The Power Protection

Khijib Ibnu Alwan

Ajian Lanang Jaya Pirosa

Ajian Halimunan--the Invisibility Spell

Ajian Sambatan Macan Putih

Acquire a Powerful Presence

How to Magickally Neutralize/Immobilize an Aggressor

Protection While Travelling

Sari Wulan--the Moon Essence Love Spell Ajian Bala Sewu--The Thousand Friends Spell The Mighty Ajian Samber Nyawa

Ghoibul Ibrohim

Jaran Goyang--the "Swaying Horse" Love Spell I Jaran Goyang--the "Swaying Horse" Love Spell II Acquire Money Magickally with the Help of *Abdul*

Wahid--the Khodam of Surat Al-Ikhlas How to be Shielded Against Catastrophes

Aji Angkat Junjung--How to Increase Physical Strength I Aji Angkat Junjung--How to Increase Physical Strength II

Aji Sapu Jagat--How to Move Like the Wind

Invisibility Talisman Aji Braja Musti I

Aji Braja Musti II

The Massage Healing-Prayer Talisman to Silence Negative People Magickal Power to Impair Metallic Blades

A Talisman to Have Stolen Objects Returned to You

How to Know the Secrets of the Earth How to Calm Down Strong Breezes

Preface

The present work is a compilation of occult knowledge acquired from diverse sources of the Ilmu Al-Hikmah, or the Islamic occult tradition here in Indonesia. A majority of these teachings represent the legacy left to us by the spiritual Islamic adepts of the Middle East. Elements of Indonesian Shamanism and Kejawen may also be found in the occult knowledge presented in this ebook and others of these series. The latter tradition is one of the other major occult streams to be found in the island of Java.

Most of the occult teachings of the exercises, rituals, rites, spells, etc., to be found in these series of ebooks have been gathered from the numerous metaphysical Islamic lodges here in Indonesia. Not all of these are spiritually oriented, some are decidedly "black" in nature. We trust that the readers of these ebooks are spiritually mature and will not use or apply these teachings for any negative purposes. We present them basically for educational purposes and as literary curios. We hold no

responsibility for their misuse or abuse.

This paper is especially directed to the seasoned-practitioner of magick, as the various keys to making them work will not be explained herein. The keys may be discovered through personal search, study, contemplation and experimentation. It is said that by simply possessing the keys any system of magick may be successfully applied. The compiler believes that the practitioner of these teachings would have a good percentage of success in their application with the appropriate knowledge at hand.

The occult practitioner with years of experience to his credit will find this and other compilations of this series to be extremely valuable. The fact that the prayers and mantras are in Arabic should not deter the magician from practicing them. Sincerity and seriousness in the work would open up doors of literal and spiritual understanding. One does not have to be a Muslim to work Islamic magick--it is initially sufficient to live the spiritual precepts and truths as to be found in all religions. We can devote ourselves to the Deity using any language as media--fundamentalism and fanaticism should not be part of any occult student's attempt to reach out to the Divine Omneity. Understanding Arabic and the meaning of the prayers, though, would be beneficial. The reader ought to keep in mind that the pure concentrated intent of the magician is a powerful factor in making these rites work.

TOP

General Instructions

Perform all occult exercises and disciplines in a clean, quiet room or in a retreat especially consecrated for occult/metaphysical work. There should be enough ventilation in the room. All work should be done on the floor or ground, on a suitable carpet chosen for the purpose.

Practice deep breathing for 7-7-7 counts--inhale 7 counts, hold for 7 counts, and then exhale for another 7 counts. While holding the breath imagine energy accumulating in the psychic center below the navel. The exact location is about three-finger breadth beneath the navel. Generally, the occult exercises and rites should be preceded by this breathing practice. One of the keys to occult development and a successful performance of a rite is the amount of psychic energy we accumulate and channel. Breathing exercises are just one of the many systems of psychic energy accumulation.

Before performing any occult rite, a spiritual cleansing or holy wash is necessary to rid oneself of psychic toxins and dross matter. There are many occult rites designed for this purpose, but the simplest technique is just to visualize a flood of brilliant white light pouring over you while you shower. Imagine all of the psychic dirt from your physical and etheric body as being washed down the drain. Recite a simple personal prayer while showering. In the Name of the Almighty, and your true Self, request the angelic intelligences to transform yourself to an immaculate state.

Fasting is generally required during, and several days prior to the conducting of the exercises or rites. Fast from dawn to dusk, consuming no meat and eating nothing with any taste--for instance, just plain rice or bread. This fasting method is called "mutih" by Javanese occultists. You may

break your fast at dusk and may eat several meals outside of the designated fasting period. This fasting is quite strenuous but essential to conditioning the physical-etheric body towards interaction with higher forces and as a fit receptacle for the generated or invoked forces to dwell.

Believe and have faith in the efficacy of the occult work and exercises, for the right mental and spiritual attitude open psychic portals to the infinite realms. Have faith in your Creator most of all. Conduct prayers often and have a strong focus upon the exercises and rites. Do not be distracted by frivolous matters. The spiritual life aids in attunements with cosmic forces. Physical and etheric purity only gives one access to the astral/etheric realms. Mental and emotional purity transforms us into a vessel of light fit to receive the Holy Spirit. Obey the precepts of the Spirit and the Cosmic laws as these will pave the way for the quantum leap to the next level of evolution.

Meditate often so as to acquire the skill needed to slip into an altered state of consciousness. In the name of your true Self, request the angelic forces through decrees, prayers and invocations, to open-up the spiritual centers in your etheric body.

TOP

Acquire Gold and Money Magickally

This rite acquires gold and money magickally from the unseen world.

Method:

- 1) Fast for seven days from dawn to dusk. When you break your fast do not consume any meat or animal products. This is a vegetarian fast. Begin fasting on a Thursday.
- 2) Begining with the first day of the fasting period, and for six consecutive days thereafter, recite in a clean room (a room reserved for prayer/meditation/magickal work), the al-Ikhlas verse 14,300x every night, except for the last night which should be for 14,200x. The al-Ikhlas recitation should be preceded with the al-Fatehah verse offered as a gift to the Prophet and the archangel Gabriel. Commence the recitation after the obligatory evening prayers--do not fall asleep while doing them.

The al-Fatehah gift prayers:

"Bismillahirrohmannirohhim. Ila khadrotinnabiyyil musthofa sayyidina Muhammadin S.A.W. al fatihah [recite the al-fatehah verse]."

"Khususon malaikat Jibril alaihissalam al fatihah [recite the al-Fatehah verse]."

The Al-Fatehah verse:

- "Bismillahir-rohmaanir-rohiim.
- "Al-hamdulillahi rabbil 'aalamiin, ar-rahmaani ar-rahiim.
- "Maaliki yaumid diin, Iyyaka na'budu wa iyyaaka nasta 'iin.
- "Ihdinash Shiraathal Mustaqiim.
- "Shiraathal Ladziina an'amta alaihim.

"Ghairil Maghduubi Alaihim Walaadh Dhaalin.

"Amin."

The al-Ikhlas verse:

- "Bismillahir-rohmaanir-rohiim.
- "Oul huwallahu ahad
- "Allahush shamad
- "Lam yalid wa lam yuulad
- "Wa lam yakul lahuu kufuwan ahad." 14,300x
- 3) After every completion of the al-Ikhlas recitations (14,200/14,300x), recite the following 3x.
 - "Liyunfiq dzu sa'atin min sa'atihi waman qudiro 'alaihi rizquhu falyun fiq mimmaa aataahullohu laa yukallifullohu nafsan illaa maa ataaha. Sayaj'alullohu ba'da 'usrin yusrroo." 3x
- 4) Wear some non-alcoholic perfume on your person before commencing with the recitations.

Note: an ablution/ritual wash should precede the recitations. No one other than the practitioner is to enter the room for 7 days, or during the period of the ritual work. The work is to be done with full concentration and sincerity. After the end of each recitation period, pray to God for His blessings in the form of gold or money--in the amount that you need. Burn some arabic incense in the room during the recitation.

TOP

How to Conjure a Jinn by the name of Raihan

This jinn called "Raihan" will do whatever you ask him to do so long as it does not harm anyone or violate spiritual ethics. He will come and serve you at your call.. The conjuration should take place in a dark, quiet, clean room, with benzoin incense burning. Raihan appears as a tall man, handsome and strong.

Method:

After a holy wash, and wearing clean clothings, enter the prayer room and recite the al-Fatehah verse for 1000x. For every single recitation of the al-Fatehah verse, recite the following 1x:

"Bithahiisyin--Masyaasyin--Kasyaawisyin--Qathmuusyin--Anhamatin--Aluusyin--Makhluusyin. Ajib yaa Raihaanu waf'al lii kadzaa wawkadzaa [state and visualize your need] bihaqqil faatihatisysyariifati ummulqur'aani wabilhaqqil malikil aakhidzi binaashiyyatika ajib baarakallaahu fiika wa'alaika bihaqqil fardil jabbaarisy syakuurits tsaabitizh shahiiril khabiiridz dzakiyyi aluuhan--al'ajal--assaa'ah." 1x

The Al-Fatehah verse:

- "Bismillahir-rohmaanir-rohiim.
- "Al-hamdulillahi rabbil 'aalamiin, ar-rahmaani ar-rahiim.
- "Maaliki yaumid diin, Iyyaka na'budu wa iyyaaka nasta 'iin.
- "Ihdinash Shiraathal Mustaqiim.
- "Shiraathal Ladziina an'amta alaihim.
- "Ghairil Maghduubi Alaihim Walaadh Dhaalin.
- "Amin." 1000x

Note: Do not be afraid if voices or strange things occur around you as you do this conjuration. Burn some benzoin incense during the conjuration.

TOP

How to Conjure a Jinn by the name of Maimun

To conjure the jinn "Maimun" in times of need, you would have to go into retreat: seek for a quiet, clean place--away from the hustle and bustle of everyday life. Fast for 3 days from dawn to dusk, consuming no meat or animal products. During the 3 days, recite the mantra below 100x after the first four of the five obligatory prayers; for the *isya'* prayer (the last prayer of the day), the mantra is to be recited for 1000x. On the 4th night, the handsome jinn known as "Maimun" will ask you, "What is it that you want?" Reply, "I want you to carry-out my command."

The mantra:

"Annukhin--Syansyanuukhin--Nuukhin--Ajin yaa Maimuunu abaa nuukhin waf'al kadza [state the task that you wish the jinn to carry-out for you]"

Note: Burn some benzoin incense while doing the chanting.


TOP

How to Cause a Jinn to Molest One's Enemy

When one is bothered by someone or an enemy--for instance, when one is threatened in some way, one may send a jinn to molest that person and cause some disturbances.

The Method:

Inscribe or draw the magickal square below on a doll made out of wax. Then on a Friday, bury the doll somewhere near the front door of your enemy's place of residence. Be assured that a jinn will indeed cause some problems for your enemy.



TOP

How to Cause a Child to See a Vision of a Thief (Muslim Version)

A child may be induced to have a vision of a thief in a vessel of water or superimposed upon a white piece of paper. The child chosen may be either sex but unrelated to the occult practitioner--the child should not be one's blood relative. The vision may be a face, a name, or both.

First of all, the following basic prayers should be recited:

"Illa Hadrotinnabiyyi Sallallahu Alaihi Wassalam al-Fatehah."

Recite the al-Fatehah verse.

"Tsuma ila ruuhi Syekh Abdul Qodir Jaelani al-Fatehah."

Recite the al-Fatehah verse.

"Tsuma ruuhi Ajengan Hamdan Kadupandak Cianjur al-Fatehah."

Recite the al-Fatehah verse.

"Tsuma ila ruuhi Hajattifli al-Fatehah."

Recite the al-Fatehah verse.

The Al-Fatehah verse:

- "Bismillahir-rohmaanir-rohiim.
- "Al-hamdulillahi rabbil 'aalamiin, ar-rahmaani ar-rahiim.
- "Maaliki yaumid diin, Iyyaka na'budu wa iyyaaka nasta 'iin.
- "Indinash Shiraathal Mustaqiim.
- "Shiraathal Ladziina an'amta alaihim.
- "Ghairil Maghduubi Alaihim Walaadh Dhaalin.
- "Amin."

Next recite the following verses 3x each: al-Ikhlas, al-Falaq, al-Naas.

The al-Ikhlas verse:

"Bismillahir-rohmaanir-rohiim.

- "Qul huwallahu ahad
- "Allahush shamad
- "Lam yalid wa lam yuulad
- "Wa lam yakul lahuu kufuwan ahad." 3x

The al-Falaq verse:

- "Bismillahir-rohmaanir-rohiim.
- "Qul a'uudzu bi Rabbil falaq
- "Min syarri maa khalaq
- "Wa min syarri ghaasiqin idzaa waqab
- "Wa min syarrin naffaatsaati fil 'uqad
- "Wa min syarii haasidin idzaa hasad." 3x

The al-Naas verse:

"Bismillahir-rohmaanir-rohiim.

Qul a'uudzubirab bin naas

Malikin naas

Ilaahin naas

Min syarril waswaasil khan naas

Al ladzii yuwaswisu fii shuduurin nass

Minal jinnati wan naas." 3x

After the above recitations chant the Main Mantra below 33x:

"Aqsamtu alaykum wa azamtu alaykum, ya ayuhal arwaahu ruhaniyyul jasmaaniyyussufliyah bi haqqi wa muntashirun li ariffin." 33x

Continue the recitations with the following:

"Ya Syekh Muhyiddin Abdul Qodir Jaelani, Ya Sayyida Muhyidin Abdul Qodir Jaelani, Ya Maulana Muhyiddin Abdul Qodir Jaelani, Ya Makhduma Muhyiddin Abdul Qodir Jaelani, Ya Khowajah Muhyidin Abdul Qodir Jaelani, Ya Syaah Muhyiddin Abdul Qodir Jaelani, Ya Daridisa Muhyiddin Abdul Qodir Jaelani, Ya Qutba Muhyiddin Abdul Qodir Jaelani, Ya Sulthona Muhyiddin Abdul Qodir Jaelani, Ya Ghaotsa Muhyiddin Abdul Qodir Jaelani, Ya Sayyidas Muhyiddin Abdul Qodir Jaelani."

Then recite 1x the closing prayer:

"Allohumma lakal kullu, wa minkal kullu, wa bikal kullu, wa ilaikal kullu, wa kullul kulli, birohmatika ya arhamarohimiin." 1x

After the above prayers are completed, blow upon the eyes of the chosen child that will act as mediator--the child that will see in a vision the thief of the stolen goods. Visualize power flowing with your breath in the form of a brilliant white light. Imagine this light impregnating the eyes of the child.

After the child had been empowered you may choose one of two methods for the child to see the projected vision: the water vessel method, or the paper method.

The Water Vessel Method

Empower a child--not older than 7 years. Have at hand a water vessel filled with water. Then immerse about half-way the fingers of your right hand into the water. While concentrating upon the water, recite once the main mantra. Then anoint the closed eyes of the child with the water using the right hand (which is immersed in the water). Then ask the child to open her eyes and look into the water.

Recite: "Genie be present! Show us the face or the name of the thief of the . . . [state stolen object]."

After the child has seen and revealed her vision, anoint her eyes once again with the water while reciting the sholawat prayer below 3x:

"Alahumma sholli ala sayadina muhammad." 3x

The Paper Method

Have at hand a white sheet of paper--folio size. Fold it into quarter-size. Then dip this paper into a vessel of water while reciting the main mantra once. Then open the folded piece of paper slowly--do not allow it to tear. Then empower the piece of paper by blowing upon it--visualize energy in the form of white brilliant light impregnating the paper. Once the paper is opened to its original size, put it up to a light source, such as a lamp or the sun. Have the child look at the piece of paper. Move the paper back and forth to the light source and away from it. While you are doing this, recite:

"Genie be present! Show us the face or the name of the thief of the . . . [state stolen object]."

Have the child look all over the piece of paper until something shows like a negative film.

After the child has seen and revealed her vision, recite before her, the sholawat prayer below 3x:

"Alahumma sholli ala sayadina muhammad." 3x

TOP

How to Cause a Child to See a Vision of a Thief (Javanese Version)

The process and methods of seeing a thief for non-muslims are similar to the above, except that the main mantra is substituted for the one below and recited for 103x (the other supporting prayers are still recited in Arabic):

The Main Mantra:

"Sang jaya kusuma jaya mulya kawulaning dzat sik kenteng ireng dadaku baginda rosul, pengucapku umarmaja bau tengenku baginda ali, bauku kiwo baginda ustman, sikilku tengen tengen baginda abubakar, sikilku kiwo baginda umar, pangadegku malaikat kirun lan nakirun, mas sumping kencana angelun dinagad, ya ingsun allah penetek panatagama, opo kang diningal gampang kang cinekel enteng." 103x

TOP

Ajian Lembu Sekilan--The Power Protection

The Lembu Sekilan spell is famous for its protective powers. Offensive weapons wielded by attackers and launched at the possessor would not reach their target. They will always miss or be deflected magickally as though an invisible magnetic shield were present.

Method:

Fast for 2 days from dawn to dusk commencing on the day and date of your birth (or according to the Javanese "Weton"). Do not consume any meat or animal products during the breaking of the fast. On the following third day, continue with the fast but this time do not eat or drink until the following morning (the fourth day) at six. On this third day you must not sleep for 24 hours and must remain indoors--in your room if possible. No lights should be burning in the room. During the 3-day rite, recite at midnight the mantra below for 100x, preferably after a special prayer of request to Allah.

The Mantra:

"Bismillahir-rohmaanir-rohiim.
Niat ingsun amatek ajiku Lembu Sekilan,
Rosul Alungguh, Bayu maya manjing pueuking ilatku,
Si lembu sekilan rineksa Sri Ganawati, Sakehing braja tan ana teka
Cupet Sadepa, sa asta, sa cengkang, sa kaki, sa kilan, sa dempu
Cedak tiba ning braja ana ngarepaning isun rep luluh tanpa dadi." 100x

Whenever you wish to activate the power just recite the mantra 1x while holding the breath.

TOP

Khijib Ibnu Alwan

The virtues of the Khijib Ibnu Alwan spell is that it makes one invulnerable or protected against the impact of hard objects, sharp weapons and bullets.

Method:

Do a vegetarian fast from dawn to dusk for 9 days--that is, do not consume any meat or animal products while breaking the fast. Commence the fast on the day and date of your birth (preferably according to the Javanese Weton). During the 9-day fast, at midnight after a special prayer of request to Allah recite the mantra below:

The Mantra:

- "Bismillahir-rohmaanir-rohiim."
- "Allohuma ibnu Alwan ya sayyidi syekh Muhidin Abdul Kodir Jaelani. Hadir, Hadir, Hadir. Layamut, Layamut, Layamut."
- "Illa bi idnillahi Walla Haola walla kuwata illa billahil aliyil adzhim." 1000x
- "Ya Kowiyu Ya Matinu Ikfi Syaro dholimin." 40x

Whenever you wish to activate the power, recite the whole mantra once while holding the breath.

TOP

Ajian Lanang Jaya Pirosa

This spell increases physical strength and invulnerability against all sorts of weapons.

Method:

Fast for 7 days from dawn to dusk, while breaking the fast, do not consume anything with taste--just water and plain rice without any side dishes to it. Or you may eat plain bread or oatmeal without any condiments added. On the eighth day, continue with the fast for a 24 hour period, breaking the fast only on the ninth day at 6 a.m. On the eighth day (the 24-hour fast), you must not sleep for 24 hours and must remain indoors--in your room if possible. At night, no lights should be burning. During the 8-day rite, recite at midnight the mantra below for as many repetitions as possible, preferably after a special prayer of request to Allah.

The Mantra:

"Bismillahir-rohmaanir-rohiim."

"Isun lanang jaya pirosa, saking kudrotulloh, gedong rasa ibu rasa, ya isun rasane kang mau jaya. Ismu tinggal kang jaya tanpa lawana, si kotal manik jati ning lanang, sang retna gumilang jati ning wadon, manik putra manik putri, lunggune ing orang-orang kiwa lan tengen, jujuluke prabu satmara, sajeroning lanang ana wadon, sajeroning wadon ana lanang, ya isun kang jumeneng lanang jaya pirosa, amengku rasane wong sajagat kabeh, roh inten jinabati, banyu bening isi rasa, rasaning zatulloh. Cahya-cahyaku kang ngemban cahya, cahyaku kang ngisep cahya, genyar-gebyar dadi purnamaning wulan, tes-tinetesan mulai mancur cahya langgeng, pajegku sajenenging urip cahya gilang-gumilang."

Whenever you wish to activate the power, recite the mantra once while holding the breath.

Ajian Halimunan--the Invisibility Spell

This spell makes the User "invisible" or at least unnoticed to anyone whenever he desires.

Method:

Fast for 6 days from dawn to dusk commencing on the day and date of your birth (or according to the Javanese "Weton"). Do not consume anything with taste--just water and plain rice without any side dishes to it. Or you may eat plain bread or oatmeal without any condiments added. On the following seventh day, continue with the fast but this time do not eat or drink until the following morning (the eighth day) at six. On this seventh day you must not sleep for 24 hours and must remain indoors--in your room if possible. At night, no lights should be burning. During the 7-day rite, recite at midnight the mantra below for 100x, preferably after a special prayer of request to Allah.

Mantra:

"Bismillahir-rohmaanir-rohiim.

Car mancur cahyaning Alloh, Sum-sum balung rasaning Pangeran, otot lamat-lamat rasaning Pangeran, Kulit Wulu Rasaning Pangeran, Ya insun mancur ing Alloh jatining manusia, Ules Putih Muhammad, Lungguhku Alloh, Nek putih rasaning nyawa, Badan Alloh sang kalebet Putih, Ya insun nagara sampurna." 100x

Whenever you wish to activate the power, recite the mantra once while holding the breath.

TOP

Ajian Sambatan Macan Putih

This spell gives one the power to evoke certain entities that will assist the practitioner whenever he is faced with powerful enemies. With the help of Allah and their magickal help, the practitioner will be triumphant.

Method:

Fast for 7 days from dawn to dusk commencing on the day and date of your birth (or according to the Javanese "Weton"). Do not consume anything with taste--just water and plain rice without any side dishes to it. Or you may eat plain bread or oatmeal without any condiments added. During the 7-day rite, recite at midnight the mantra below for 100x, preferably after a special prayer of request to Allah.

Mantra:

"Bismillahir-rohmaanir-rohiim."

Jibril sumurup maring Fatimah, Fatimahsumurup maring Badanku kapercaya dening Alloh,

Cik ancik macan putih dudu macan putih mangko iki macan putih saking Alloh. Lailahailaallah Muhammadarrosululloh." 100x

Whenever you wish to activate the power, recite the mantra once while holding the breath.

TOP

Acquire a Powerful Presence

This spell builds-up a certain power within the practitioner which helps gain the respect of both friends and enemies.

Method:

Fast for 7 days from dawn to dusk commencing on the day and date of your birth (or according to the Javanese "Weton"). Do not consume anything with taste--just water and plain rice without any side dishes to it. Or you may eat plain bread or oatmeal without any condiments added. On the following eighth day, continue with the fast but this time do not eat or drink until the following morning (the ninth day) at six. On this eighth day you must not sleep for 24 hours and must remain indoors--in your room if possible. At night, no lights should be burning. During the 8-day rite, recite at midnight the mantra below for 100x, preferably after a special prayer of request to Allah. On the ninth day, break your fast in the morning with omelet and yellow rice (rice cooked with turmeric juice).

Mantra:

"Bismillahir-rohmaanir-rohiim."

Allohuma roh idolfi, ratuning nyawa sakalir, sakehe kang turu pada sira tangia, pada mara, nyembah maring isun, manut miturute sapakoningsun, ya isun retuning roh idulfi, wangi tanpa ganda, padang tan ana petenge, kang muni-muni lebur dening swaraning Alloh, ya isun ratuning roh idolfi, ngadeg ing waringin sungsang, kang pangawak buwana balik. La ilaha ilaalloh muhammadar rosululloh." 100x

Whenever you wish to activate the power, recite the mantra once while holding the breath.

TOP

How to Magickally Neutralize/Immobilize an Aggressor

This spell neutralizes any magickal powers that enemies, rivals, or opponents may possess.

Method:

Fast for 3 days from dawn to dusk commencing on the day and date of your birth (or according to the Javanese "Weton"). During the 3-day rite, recite the mantra below 7x after every obligatory

prayer and at midnight for 100x, preferably after a special prayer of request to Allah.

The Mantra:

"Bismillahir-rohmaanir-rohiim."

La ilaha ila Alloh Muhammadarrosululloh

Kowlan wa filan wa mismaran

La ilaha ila Alloh Muhammadarrosululloh

Kowlan wa filan inna batsya robika lasadid

Wawlohu miw waro'ihim muhitun bal huwa Qur'anun majid fi lawhin mahfud.

Sumum bukhmum umyung fahum layarji'un

Sumum bukhmum umyung fahum layakilun

Sumum bukhmum umyung fahum layatakalamun

Sumum bukhmum umyung fahum layubsirun

Salallahu ala hoyri holkihi muhammadin wa alla wa ashabihi aj ma'in, Birohmatika ya arhamar rohimin." 7x/100x

Whenever you wish to activate the power, recite the mantra once while holding the breath.

TOP

Protection While Travelling

This spell protects one while on a journey.

Method:

Fast for 5 days from dawn to dusk commencing on the day and date of your birth (or according to the Javanese "Weton"). Do not consume anything with taste--just water and plain rice without any side dishes to it. Or you may eat plain bread or oatmeal without any condiments added. During the 5-day rite, recite 1x after each of the five obligatory prayers and any special prayer the mantra below.

Mantra:

"Bismillahir-rohmaanir-rohiim. Inama amruhu idza'aroida say'an ayakulu lahu kunfayakun."

Whenever you wish to activate the power, recite the mantra once while holding the breath.

TOP

Sari Wulan--the Moon Essence Love Spell

This spell attracts a specific person and induces them to offer their love and affections.

Method:

Fast for 3 days from dawn to dusk commencing on the day and date of your birth (or according to the Javanese "Weton"). During the 3-day rite, recite the mantra below 100x at midnight, preferably after a special prayer of request to Allah. When you are conducting this rite for mastery purposes, there is no need to mention any names. After the 3-day rite when you wish to use the power recorded in your subconsciousness, you may mention a specific person in the spell.

Mantra:

"Bismillahirrohmaanirrohiim.

Niat isun matek ajiku sarining wulan, sakehing nupada asih lulut. Lungaku tinangisan, tekaku kinasihan, Take welas teka asih maring badan saliraku, Ajamaneh atine si jabang bayine . . . [state name of target]. Ora asiha marang-marang badan saliraku, nadyan gustimu jeng Ratu Panggendongan Swadya balane pada asih maring aku, ya aku si tunjung putih, manik ing sitaresmi kang dadi pupuja nira."

Whenever you wish to activate the power, recite the mantra 100x at midnight mentioning the name of the target in the spell.

TOP

Ajian Bala Sewu--The Thousand Friends Spell

This spell helps one to be honored by society--it gives one a powerful presence; the power of this spell also increases physical and moral strength.

Method:

Fast for 6 days from dawn to dusk commencing on the day and date of your birth (or according to the Javanese "Weton"). Do not consume anything with taste--just water and plain rice without any side dishes to it. Or you may eat plain bread or oatmeal without any condiments added. On the following seventh day, continue with the fast but this time do not eat or drink until the following morning (the eighth day) at six. On this seventh day you must not sleep for 24 hours and must remain indoors--in your room if possible. At night, no lights should be burning. During the 7-day rite, recite at midnight the mantra below for 100x, preferably after a special prayer of request to Allah.

Mantra:

"Bismillahir-rohmaanir-rohiim.

Isun matek ajiku bala sewu, kang tapa gua garbane si banaspati, sakabeh widadara-widadara, malaikat, Nabi, Jin, Setan, Peri, Prayangan wis luluh sarira tunggal. Sakehing musuh arep, buri, kiwa, tengen, kiblat papat pada kaminggilaen kaprabawan ajiku si bala sewu, kang mbrubul metu ma ewu-ewu tan kena pati temah pada giris lumayu, bubar saparan-paran, ya isun atining bumi."

Whenever you wish to activate the power, recite the mantra once while holding the breath.

TOP

The Mighty Ajian Samber Nyawa

This spell returns all psychics attacks and works of black magick launched on the practitioner back to their point of origin. The power of the Samber Nyawa also causes people with bad intentions toward one to get a taste of their own medicine. Not only does it protect the User of the Spell but also the immediate family.

Method:

Fast for 3 days from dawn to dusk commencing on the day and date of your birth (or according to the Javanese "Weton"). Do not consume anything with taste--just water and plain rice without any side dishes to it. Or you may eat plain bread or oatmeal without any condiments added. During the 3-day rite, recite at midnight the mantra below for 100x, preferably after a special prayer of request to Allah.

Mantra:

"Bismillahir-rohmaanir-rohiim."

Luragung tabe puncang, Ratu Bandan Raden Kuncung nu cicing sancang, dina leutak anu tatapa dina ciduh bodas nyaeta Pangeran Kudrotulloh nu boga waluh hideung, nu boga bangsa upas, nu boga manjangan wulung, nu boga cekek baruang, nu boga samber nyawa, nu boga tenung sihir, werejit sagala panyakit sampurna. Pes mimpes sultan Galuh anu uji aman Sultan Cirebon. Tawar, mulih, ceplek, tawar, celak-celek karep sirep, Pes numpes . . . [state the name of the psychic aggressor" 100x

Whenever you wish to activate the power, recite the mantra once while holding the breath. For the purpose of acquiring the power there is no need to state the name of any victim during the 100 recitations of the mantra.

TOP

Ghoibul Ibrohim

This spell wards off robbers, slander and problems. It also protects one during travelling and shields the practitioner against his enemies.

Method:

Fast for 4 days from dawn to dusk commencing on the day and date of your birth (or according to the Javanese "Weton"). This is an ordinary fast; there is no special observance except that there should not be any intake of food or liquids from sun-up to sun-down. During the 4-day rite, recite at

any time of the day or night and as many times as possible the mantra below. This is to be done preferably after a special prayer of request to Allah.

Mantra:

"Bismillahir-rohmaanir-rohiim."

Allohuma Ya Dayanu Waya Kowiyul Ardi, Waya Karimu Antah Fatona Man anjalna bilhari, Ya Rohmanu Ya Rohimu Ya Mananu Ya Hananu, Ya Allah, Ya Allah, Ya Allah, Ya Robal Alamin."

Whenever you wish to activate the power, recite the mantra once while holding the breath.

TOP

Jaran Goyang--the "Swaving Horse" Love Spell I

This is one of the more famous love spells. It causes a specific woman to offer her love and affections to the User. The target would have the User constantly in her mind. It is said that while this spell is being cast, the target would even have an orgasm--such are the tales.

Fast for 6 days from dawn to dusk commencing on the day and date of your birth (or according to the Javanese "Weton"). Do not consume anything with taste--just water and plain rice without any side dishes to it. Or you may eat plain bread or oatmeal without any condiments added. On the following seventh day, continue with the fast but this time do not eat or drink until the following morning (the eighth day) at six. On this seventh day you must not sleep for 24 hours and must remain indoors--in your room if possible. At night, no lights should be burning. During the 7-day rite, recite at midnight the mantra below for 100x, preferably after a special prayer of request to Allah. When you are conducting this rite for mastery purposes, there is no need to mention any names. After the 7-day rite when you wish to use the power recorded in your subconsciousness, you may mention a specific person in the spell.

Mantra:

"Bismillahir-rohmaanir-rohiim."

Isun matek ajiku si jaran goyang, tetegar tengah ing pasar, gegamane cameti sada lanang saking swarga. Sun sabet aken gunung gugur, segara asat, bumi bengkah. Sun sabet aken langit butul kang langitsap pitu. Sun sabet aken atine si jabang bayi . . . [state name of target]. Teka welas--Teka Asih ndeleng badan saliraku, manut miturute sakarepku."

Whenever you wish to activate the power, recite the mantra 100x at midnight mentioning the name of the target in the spell.

TOP

Jaran Goyang--the "Swaying Horse" Love Spell II

One other version of the Jaran Goyang love spells. Spells such as these attracts the love and affections of a specific person.

Fast for 6 days from dawn to dusk commencing on the day and date of your birth (or according to the Javanese "Weton"). Do not consume anything with taster-just water and plain rice without any side dishes to it. Or you may eat plain bread or oatmeal without any condiments added. On the following seventh day, continue with the fast but this time do not eat or drink until the following morning (the eighth day) at six. On this seventh day you must not sleep for 24 hours and must remain indoors--in your room if possible. At night, no lights should be burning. During the 7-day rite, recite at midnight the mantra below for 100x, preferably after a special prayer of request to Allah. When you are conducting this rite for mastery purposes, there is no need to mention any names. After the 7-day rite when you wish to use the power recorded in your subconsciousness, you may mention a specific person in the spell.

Mantra:

"Bismillahir-rohmaanir-rohiim."

Matek aji jaran goyang. Niat ingsun matek aji ajine Si Jabang Bayine . . . [state name of target while stamping the ground with your foot 3x], Rohmu Madi [stamp the ground with your foot 3x], Rohmu Mandi, Tak jaluk tekamu koyo wong edan tan laliyo marang kuwajiban wlingan marang aku . . . [state your name] aja mangan-mangan nek urung karo . . . [state your name] aja meneng-meneng nek nangis nek nangis nek urung aku neng nekani, edan-edan saking kersane Gusti Allah, Amin Ya Robbal Alamiin." 100x

Whenever you wish to activate the power, recite the mantra 100x at midnight mentioning the name of the target in the spell.

If you wish to neutralize the spell cast on an individual, follow the method below:

Have at hand a glass of water and recite over it the "Neutralizer Mantra" 100x While reciting visualize the person to be cured.

The Neutralizer Mantra:

"Bismillahir-rohmaanir-rohiim."

Sun matek ajiku si jaran goyang, kaki danyang nyai danyang, kompi jenggot sing nempel neng nggone si . . . [state name of target]. Balia nang asalmu. Assalamualaikum, etan kulon, kidul, lor, kidul dalanmu mulih." 100x

TOP

Acquire Money Magickally with the Help of Abdul Wahid--the Khodam of Surat Al-Ikhlas

This is a rite that manifests money magickally from the unseen realms by the grace of God and with

the help of the jinn king that has control over great wealth. This occult ritual comes down to us from the spiritual elders of yore and its practitioners have time and time again proven its efficacy. Satisfactory results may be acquired if the ritual is done with sincerity, faith and need. Practitioners of the occult ought to live spiritually, not violating the laws of God and Nature.

Preparation

The ritual is to be done in a clean and empty room--especially kept for prayers, meditation, and occult work. It is not to be used for any other purposes. Place in the room a prayer carpet, a Quran, and a tasbih (rosary). Dab some non-alcoholic perfume on yourself whenever you are engaged in any ritual--especially this one. When the actual ritual is being conducted, the room should be in complete darkness.

Long before doing this rite, the occult practitioner ought to clear his subconscious mind of feelings of guilt and fear. He ought to ask forgiveness from all those that he had wronged, and in turn, forgive those that have harmed or hurt him in any way. The practitioner ought to constantly engage in prayers, meditations, and recitations of sacred verses in remembrance of the Almighty.

For several weeks before doing this rite, after every 5 of the obligatory prayers, bow down and recite "Astaghfirullahal Azhim." as many times as possible while recalling one's past mistakes and with the desire not to repeat them, and to compensate whenever possible. Spiritualize your worldly earnings by tithing and donating often to the poor and needy--this must be done sincerely and with no strings attached.

The Ritual

Fast for three days from dawn to dusk beginning on a Tuesday. Nothing is to be consumed after dusk but white rice and plain water. Nothing is to be accompanied with the rice--no side dishes.

During the night enter the prayer room and make a special prayer of request (sholat hajad--2 rakaat) to the Almighty. Then recite "Astaghfirullahal Azhim." and the Shalawat prayer as many times as possible.

The Shalawat Prayer:

"Alahumma sholli ala sayadina muhammad."

At midnight on Tuesday, Wednesday and Thursday, take a shower with the intention of cleansing yourself of all physical and psychic dirt. Then get into the prayer room and burn some arabic incense. The room has to be in complete darkness by this time, without any disturbing sound. The occult practitioner should wear clean clothings or preferably a ceremonial robe of some sort. First repeat the special prayer of request that you made earlier in the night, then recite the verses below for the amount of times indicated:

"Bismillahirrohmanirrohim. Minasyirki wal 'idyani haqqon takhollashod wayaa robbibil ikhlasi khollis quluubana." (recite as many times as possible)

"Bismillahirrohmanirrohim Qul huwallahu ahad allahush shomad, lam yalid walam yuulad, walam yakullahu kufuan ahad." 1002x

"Bismillahirrohmanirrohim. Bismillahil waahidil fardh isshomadil ladzi rofa'as samaawaatibighoiri 'amadin waja'alal ardho mihaadan wakholaqol kholqo wa ahshohum 'adadan. Waminhum arwaahun waluquusun min ghoiri ihsadin waminhum arwaahun waluquusun wa ajsadu kholaqohum biqudrotihi wa amaddahum bihikmatihi fahuwa robbukullisyai in 'azzaman yakhoofuhu wayaruuhu wayaqshiduhu ajiibu yaa huddamun qulhuwallahu ahad bi'izzatillahil waahidil ahadil fardhish shomadilladzi lam yalid walam yuulad walam yakullahu kufuan ahad. Ukh dhuru wala ta' juzu wala yatakhol laqu minqum ahad isma'u wa 'ati 'u wala yatajarrodu 'alaina minqum ahad bihaqqi qul huwallahu ahad allahush shomad lam yalid walam yuulad walam yakullahu kufuan ahad. Ukh dhuru bihaqqil malikin nafizi amruhu 'alaikumus sayyid 'Abdul Wahid aluuha aluuhal 'ajalal 'ajalas saa'atissaa 'ah hayya hayya ayyuhas sayyidul jaliilu habibul muwahhidin ajib yaa 'abdal waahidibil waahidil ahad wakun 'aunan lii 'ala maa uriidu baarokallahufiika wa'alaika wazaa dakanuuron 'ala nuurin wadho 'afalakal ujuuro." 41x

If this ritual is done correctly for 3 nights in a row, on Thursday night, after the ritual, you will be approached by an entity. This entity is no demon or leprechaun, but is the presiding khodam-familiar of the al-Iklas verse named "Abdul Wahid." This khodam will greet you--you should in turn return the greeting. Although enshrouded in darkness, you will see this entity clearly. Do not fear, no harm will come to you. When Abdul Wahid inquires as to your request, answer that you will like money in abundance. The jinn king would then leave for a few moments and return with what you have requested. Receive this graciously and gratefully, thanking God and the jinn king for the blessings.

Make use of the funds to fulfill your needs and pay your debts. Do not forget to donate at lest one third of the sum to the poor: give as you have been given. Do this and you will find by the grace of God, Abdul Wahid blessing you often with financial windfalls.

TOP

How to be Shielded Against Catastrophes

The prayer verse below wards-off catastrophes. It should be recited 45x every day:

The Mantra:

"Hasbunllah wa ni'mal wakiil." 45x

TOP

The spell below increases physical strength making it easier to lift heavy loads

Method:

Fast for 7 days from dawn to dusk commencing on the day and date of your birth (or according to the Javanese "Weton"). Do not consume anything with taste--just water and plain rice without any side dishes to it. Or you may eat plain bread or oatmeal without any condiments added. During the 7-day rite, recite at midnight the mantra below for 1144x, preferably after a special prayer of request to Allah.

Mantra:

"Bismillahirrohmanirrohim. Yaa malaikat jibril, yang menambah kedigdayaanku. Yaa sayyidinaa muhammad rasuulullaah, yang membantu meringankan. Yaa malaikat israfil, yang menjaga kepalaku. Allah, Allah, Allah, Allah. Ringan, ringan ringan, seperti keleang empuk. Empuk seperti kapuk. Laa haula walaa quwwata illaa billaahil 'aliyyil 'a-zhiim."

Whenever you wish to activate the power, recite the mantra once while holding the breath.

TOP

Aji Angkat Junjung--How to Increase Physical Strength II

This is another method for increasing physical strength.

Method:

Do a complete fast for 24 hours--neither eating or drinking. Remain in your room for the 24 hour-period without sleeping and in complete darkness in the night. For the following three days do not consume any meat or animal products. Recite the mantra below as many times as possible for the three days.

Mantra:

"Bismillahirrohmanirrohim. Bismilaahi aqwatuhuu qaa-imatuh. Laa haula walaa quwwata illaa billaahil 'aliyyil 'a-zhiim. Assalaamu 'alaikum wa 'alaikumus salaam."

After the three days, recite the mantra often, especially after every obligatory prayer.

Whenever you wish to activate the power, recite the mantra once while holding the breath.

TOP

Aji Sapu Jagat--How to Move Like the Wind

The power of the Sapu Jagat spell allows a person to traverse great distances on foot in the shortest

time--the movement as though one were moving like the wind.

Method:

Fast for 6 days from dawn to dusk commencing on the day and date of your birth (or according to the Javanese "Weton"). Do not consume anything with taste--just water and plain rice without any side dishes to it. Or you may eat plain bread or oatmeal without any condiments added. On the following seventh day, continue with the fast but this time do not eat or drink until the following morning (the eighth day) at six. On this seventh day you must not sleep for 24 hours and must remain indoors--in your room if possible. At night, no lights should be burning. During the 7-day rite, recite at midnight the mantra below for 313x, preferably after a special prayer of request to Allah.

Mantra:

"Laa tudrikuhul ab-shaaru wahuwa yudrikul ab-shaara wahuwal la-thiful khabir." 313x

Whenever you wish to activate the power, recite the mantra 51x.

TOP

Invisibility Talisman

There are many spells of invisibility or veiling oneself from one's mortal enemies, or from those with negative intentions. This one makes use of a prayer in conjunction with a sacred talisman.

Method:

Fast from dawn to dusk for three days commencing on a Saturday. This is an ordinary fast--any food may be eaten while breaking the fast. During the three days of fasting, after the morning and evening obligatory prayers, recite the verse below 51x:

Mantra:

"Wa-ashmim wa-abkim tsumma a'-mi 'aduwwanaa wa-ahrishumuu yaa dzal jalaali bihausamat." 51x

On Tuesday, after the fasting period, while in a clean state, having washed oneself of all dirt, write the talisman below on a virgin piece of parchment. Do this while facing the direction of the ka'bah (kiblat).

92	٧٨.	4.
12	واصمم والبكر شمراعم عدونا واحرسهموا ياذا الجلال بحوسمت	91"
۷ì	29	10

When you are done, fold the talisman and laminate it with plastic sheets to preserve it from damage. Carry this talisman everywhere with you. Whenever you wish to activate the power, recite the mantra 1x.

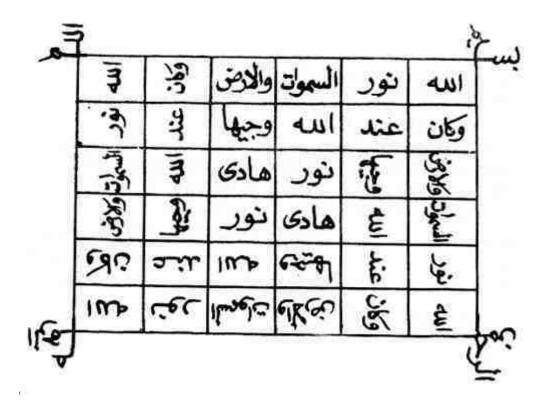
TOP

Aji Braja Musti I

Boxers and martial artists that wish to have a powerful punch ought to acquire the Braja Musti power. Legendary figures in Indonesian folklore were masters of this incredible Aji Braja Musti. This particular version makes use of a talisman in conjunction with a mantra.

Method:

While in a holy state and following the rules of talismanic construction, inscribe the talisman below on a piece of virgin parchment. Then fold the talisman and wrap it up in animal skin. When done, tie the talisman on your arm. You may construct two talismans for both arms.



Whenever you wish to activate the power, recite the mantra below 1x:

"Bismillahirrohmanirrohim. Allaahu akbar. Nur arah nur wantah, rubuh lumpuh ketiban palune Gusti Allah. Aja pisan-pisan tangi yen durung tak gugah karo tanganku yen durung tak gugah karo tanganku kiwa, laa ilaaha illallaah muhammadur rasuulullah."

TOP

Aji Braja Musti II

This version of the Aji Braja Musti power aside from giving the power-punch also builds-up physical invulnerability to strikes and punches. The power-punch that you will acquire as a result of this spell easily causes unconsciousness or even death to the people you give physical blows to. Be careful how you use this power!

Method:

Fast for seven consecutive days from dawn to dusk. This is a normal non-vegetarian fast. During the seven-day fasting, after every 5 of the obligatory prayer, recite the mantra below as many times as possible. In fact recite the mantra whenever you have the opportunity. Fill your hours with the recitations of this verse.

Mantra:

"Sun watek aji-ajiku braja musti. Terap-terap awe-awe, kuru-kuru, griya gunting drijiku, watu

item ing tanganku, sun tak antem, laa ilaaha illallah muhammadur rasuulullaah."

Whenever you wish to activate the power, recite the mantra 1x, then blow upon your fists--with this method they will be empowered and your punches will be dynamic.

TOP

The Massage Healing-Prayer

To empower your hands with healing virtues during the massaging of someone, chant the verse below repetitiously:

"Allaahumma syaffi mariidhana."

By chanting thus, physical ailments such as muscle pain, fatigue, rheumatism, etc. may be healed.

TOP

Talisman to Silence Negative People

The power to silence those with "poisonous tongues" makes use of the talisman below and the recitation of a prayer verse for 108x.

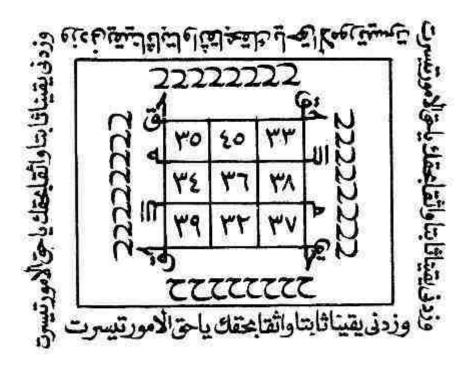
Method:

Construct the talisman on a piece of deer skin. Consecrate it by chanting the verse:

"Wazidnii yaqiinan tsaabitaw waa-tsiqam bihaqqika yaa haqqal umuuri tayassarat." 108x

Like the consecration of every talisman, after the recitations blow upon the talisman while visualizing your breath as a brilliant white light impregnating the talisman and being anchored in it.

Just carry this talisman and whenever people around you are pouring out their negativity, their criticisms, their hate, their judgement, simply recite the mantra over and over.



TOP

Magickal Power to Impair Metallic Blades

Almost all of those involved in criminal activities carry sharp weapons for offensive actions. Whenever such a weapon is pointed at you, if you have the guts, instead of running away or engaging fiercely in a fight, simply touch the blade while activating the power of this spell--by the grace of God, the blade would become blunt and weak and would fail to harm you.

Method:

Fast for 7 days from dawn to dusk commencing on the day and date of your birth (or according to the Javanese "Weton"). After the fasting hours, do not consume anything with taste--just water and plain rice without any side dishes to it. Or you may eat plain bread or oatmeal without any condiments added. During the 7-day rite, recite after the morning and evening prayers the mantra below for 100x, preferably after a special prayer of request to Allah.

Mantra:

"Bismillahiroohmanirrohim. Wa laqad aatainaa daawuudu minnaa fadh-laa, yaa jibaalu awwibii ma-'ahuu wath-thaira wa alannaa lahur hadiid." 100x

Make it a habit to recite this prayer 3x everyday after the morning and evening prayers.

Whenever you wish to activate the power, recite the mantra 1x.

A Talisman to Have Stolen Objects Returned to You

With the help of the virtues of this talisman and the grace of God, stolen objects may be returned to you.

Method:

On a Thursday night, inscribe the verses below on a virgin piece of parchment in the hours between the evening and the last prayer of the day. Then hang the talisman somewhere along the route used by the thief to make his getaway. When all is done, all you have to do now is wait. If God be willing, it will not be long before the stolen objects are returned.



TOP

How to Know the Secrets of the Earth

This magickal secret that employs talismans and prayers assists one to discover the contents of the earth such as buried treasures, gold, mines, ancient relics, etc. This information will be revealed to the practitioner in a dream.

Method:

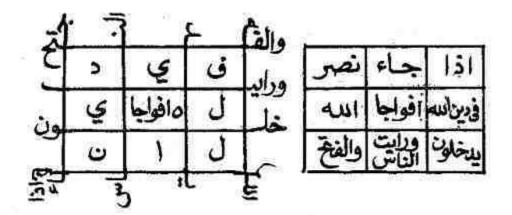
On a Sunday night, draw upon a piece of virgin parchment the talisman below. After having showered, prepare to retire. Place the talisman beneath your pillow as you fall sleep. Prior to retiring burn some incense. While lying in bed waiting for sleep to take over, recite 10x the prayer below:

"Alaa ya-lamu man khalaga wahuwal la-thiiful khabiir." 10x

Then continue with the following recitation:

"Yaa haadi ihdinii, yaa 'aliimu 'allimnii, yaa khabiiru akh-birnii, wa yaa mubiiny bayyin lii 'an. O Great Enlightener! Reveal unto us . . .[state what you would like to know]

Then fall asleep.



TOP

How to Calm Down Strong Breezes.

Whenever strong winds are threatening to destroy your home and area, recite with a shout the *Adzan* which is a muslim call for prayer. Repeat the whole call 2 o3x if necessary. If God be willing, the winds will subside with the closing of the prayer-call.

- "Allaahu Akbar." 4x
- "Asyaadu al laa ilaaha ill allaah." 2x
- "Asyhadu anna muhammad ar Rasuulullaah." 2x
- "Hayya'Alashshalaah." 2x
- "Hayya'Alal Falaah." 2x
- "Allaahu Akbar." 2x
- "Laa Ilaaha Il lallaah."

TOP

Pronunciation Guide to the Mantras/Prayers/Chants

A = Ah as in father

C = Ch as in choose

E = a as in pay

G = Gh as in grape

I = ee as in tree

Letters not mentioned are pronounced as in the English language.

For magickal product, amulets, talismans, and other items, please visit:

Bezoarstones: http://www.bezoarstones.com/



TOP